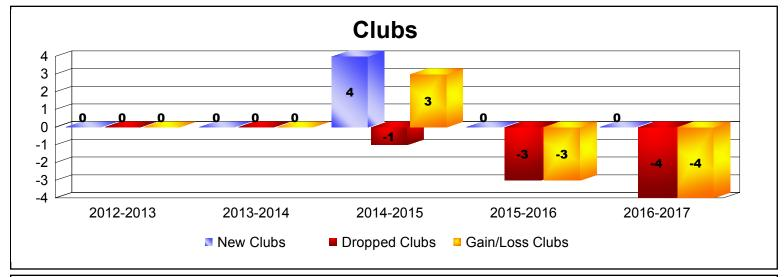
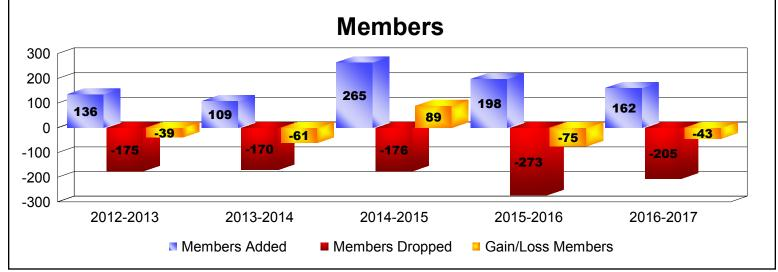
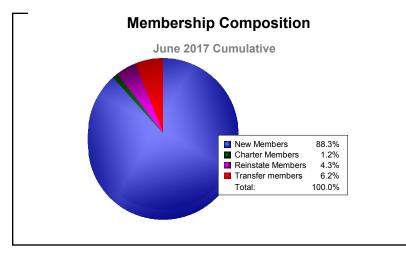
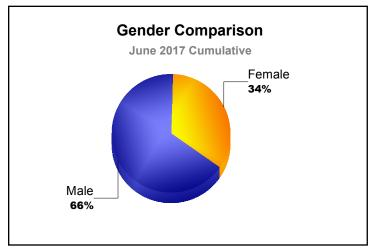
District 16 J As of June 2017 Cumulative

Year	New Clubs	Dropped Clubs	Gain/ Loss Clubs	New Members	Charter Members	Reinstate Members	Transfer Members	Total Member Added	Total Members Dropped	Gain/ Loss Members
2012-2013	0	0	0	129	0	5	2	136	-175	-39
2013-2014	0	0	0	95	0	7	7	109	-170	-61
2014-2015	4	-1	3	155	101	7	2	265	-176	89
2015-2016	0	-3	-3	145	6	38	9	198	-273	-75
2016-2017	0	-4	-4	143	2	7	10	162	-205	-43
Average	1	-2	-1	133	22	13	6	174	-200	-26









MBR0065 Page 1 of 1 7/21/2017 12:51:36PM